CrossRail End Clamp






PRODUCT FEATURES

- / Standard end clamp compatible with all CrossRail systems
- / One handed and one tool installation
- / Secures wires in rail channel
- / MK3 technology provides highest rail engagement
- / Available in mill and dark finishes



TECHNICAL DATA





Item Number	Description	Part Number
1	Allen Bolt M8×50, SW6 Cap Head Screw	4000090 CR EC Silver, 30-40mm 4000091 CR EC Dark, 30-40mm
2	Lock Washer S8 13×8.4×8mm SS	4000092 CR EC Silver, 40-47mm
3	End Clamp Top	4000093 CR EC Dark, 40-47mm
4	Clamp Spring, 32.7mm Length	
5	MK3 Slot Nut	

	CrossRail End Clamp
Scope of application	Used with all of our CrossRail based systems
Fastening type / Roof fixture	Clamp
Module orientation	Portrait or landscape
Compatible module frame size	30-47mm
Material	Stainless steel

Allowable Loading on Top-Down Mid and End Clamps

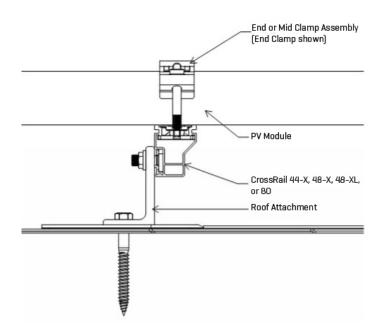


Clamp Assemblies

K2 module clamps are composed of three main structural parts:

- / MK3 or MK2 Slot Nut
- / M8 Bolt

/ Stainless Steel Mid or End Clamp Components (Aluminum End Clamp Options Available)



Testing Methodology

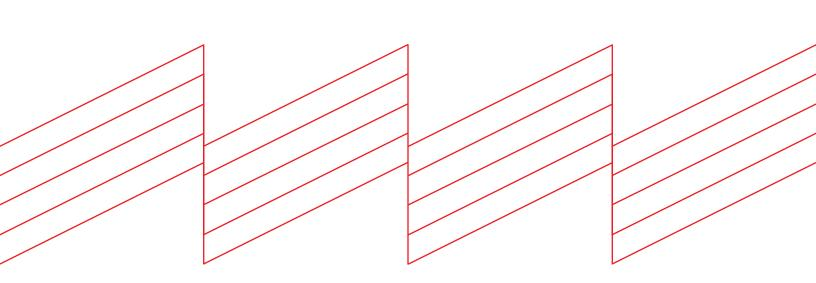
Clamp assemblies were mechanically tested for pullout forces using a universal testing machine. The clamps were installed in a CrossRail channel in a similar assembly shown in the image above and torqued down to their appropriate torque specifications, which can be found in our assembly guides located at www.k2-systems.com.

With factors of safety considered, the allowable uplift loads for each clamp are as follows:

/ CrossRail MC, SS UL2703+	-	900 lbs
/ End Clamp UL 2703, SS	-	355 lbs
/ End Clamp (Aluminum)	-	635 lbs







K2 Systems, LLC

4665 North Ave. Suite I • Oceanside, CA 92056 • USA +1.760.301.5300 • infous@k2-systems.com www.k2-systems.com/en-us

Everest Solar Systems S de RL de CV

Calle Coral 2628 Int. 1 • Col. Residencial Victoria, CP 44560 • Guadalajara, Jal.• México +52.33.3575.9380 • info@k2-systems.mx www.k2-systems.com/es-mx

CrossRail End Clamp Data Sheet ENV1 | 1123 • Subject to change Product illustrations are exemplary and may differ from the original. CrossRail End Clamp Data Sheet ENV1 | 1123 • Subjeta a cambios Las ilustraciones del producto son ejemplares y pueden diferir del original.